



College of Science

Introduction


Parasites have adapted to exploit all species on this planet and are embedded within all ecosystems. However, due to their cryptic nature, they are often neglected in measurements of energy flow and ecosystem dynamics¹. Past studies have estimated parasitic contributions to the flow of energy through marine estuaries and freshwater wetlands, indicating that the effects of parasites can be substantial enough to impact the entire ecosystem food web^{2,3}. However, it remains unknown how broadly applicable these findings are.

The goal of my research project was to investigate the role of trematode parasites in freshwater stream energetics, using parasite biomass as a proxy for energy flow. This involved two major aspects:

- Calculating ecosystem-level biomass (dry mass) of trematode parasites and freeliving macroinvertebrates, including the trematode snail host, Juga plicifera (Fig. 1)
- 2. Comparing trematode parasite biomass to that of other aquatic organisms that share the stream habitat

Hypothesis

The biomass of parasitic trematodes in freshwater streams is equal to, or exceeds, the biomass of many of the stream's free-living organisms that are known to play important ecological roles.







Figure 2: Partial view of Oak Creek study site

Study Area & Timeline

- Three sites in each of three creeks: Berry, Oak (Fig. 2), and Soap
- Located within McDonald-Dunn Research Forest, Corvallis, Oregon, USA
- ~11,250 acres of predominantly forested land encompassed by the Willamette River Watershed
- Timeline: Spring and Summer months of 2015 and 2016

Methods

- Quadrat samples to quantify snail density and size distribution
- Length-to-mass data to calculate snail biomass across all three streams (Fig. 3)
- Surber samples to quantify the density and size distributions of the other free-living organisms that share the stream habitat (e.g., aquatic insects)
- Literature-based allometric relationships between length and mass to estimate the biomass of the other free-living organisms across all three streams
- Snail dissections to estimate trematode infection prevalence and measure trematode biomass

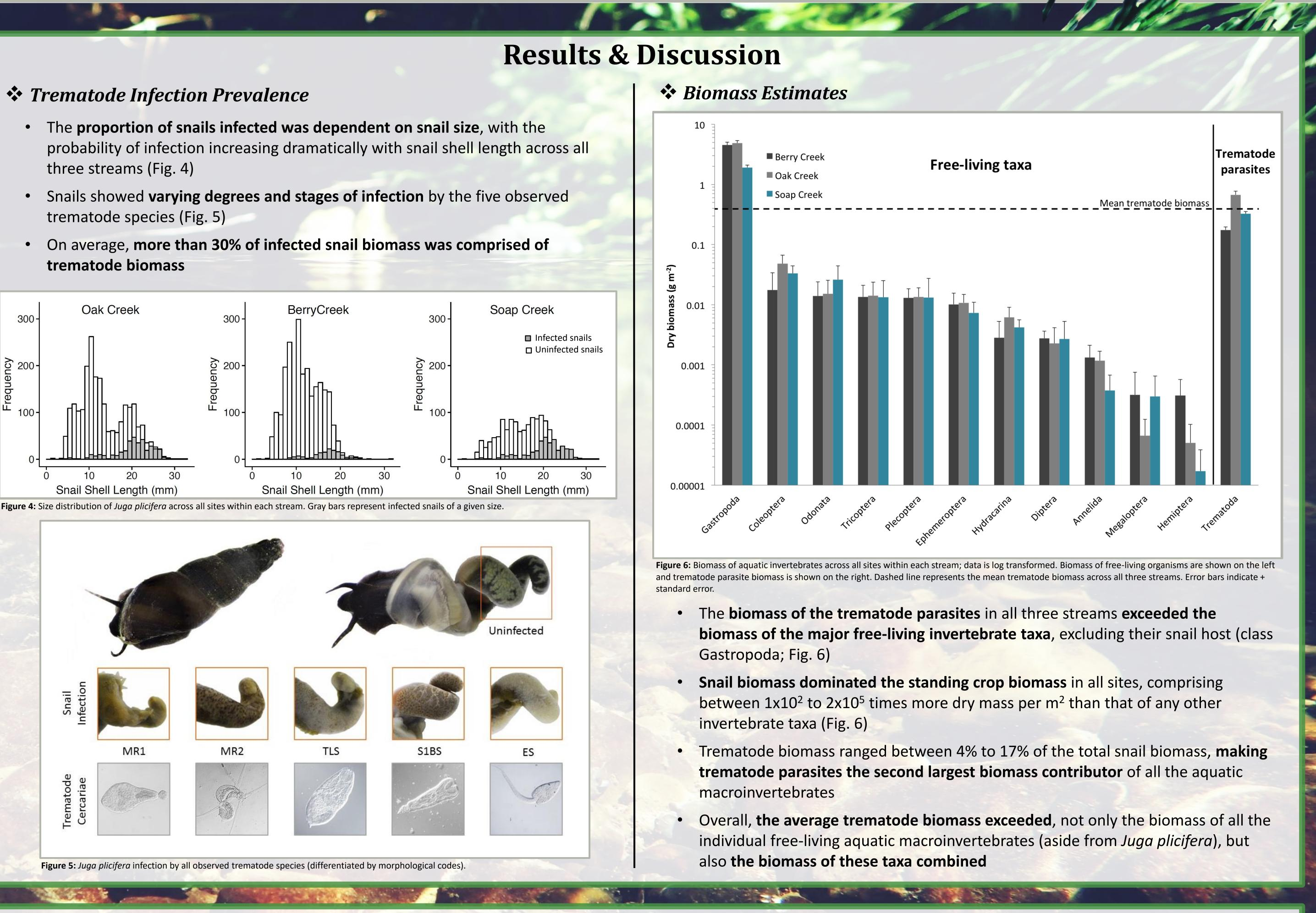


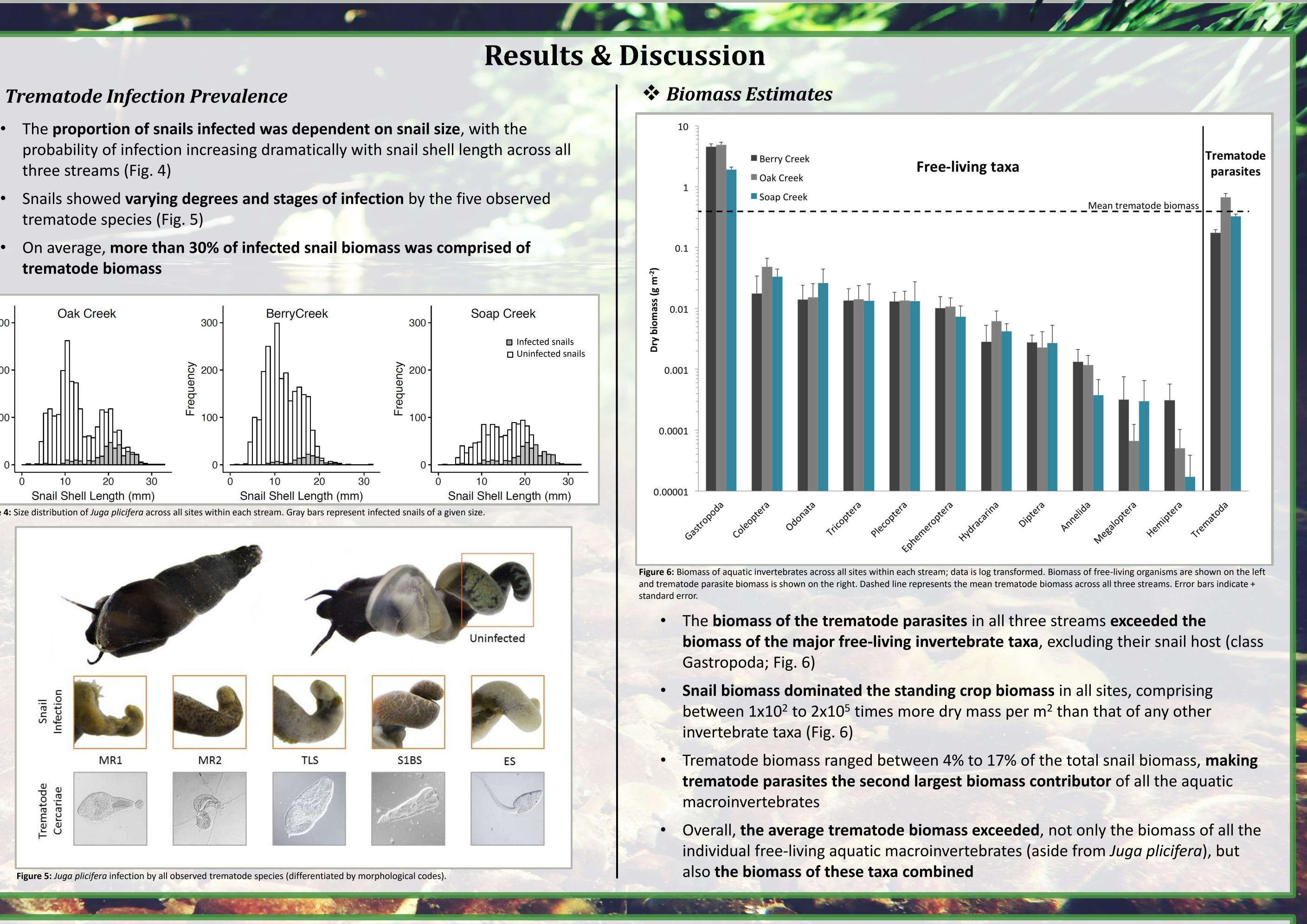
Contributions of parasites to energy flow through a stream food web

Tamara Layden, Daniel Preston, and Mark Novak Department of Integrative Biology, Oregon State University, Corvallis, OR, 97331

eld collection of freshwater snails.

- three streams (Fig. 4)
- trematode species (Fig. 5)
- trematode biomass





My results indicate that parasites contribute a significant amount of biomass to freshwater streams and are therefore likely to assume important roles in energy flow capable of surpassing that of many free-living organisms. Important questions for future research include:

- Resources Marcogliese 2004. EcoHealth. 1:151-164. Kuris et al. 2008. Nature. 454(7203):515-518. Preston et al. 2013. Journal of Animal Ecology. 82(3):509-517.

Conclusion

1. How do these results compare to the other significant biomass contributors that share the stream habitat (e.g. crayfish and vertebrates)? 2. What are the impacts of trematodes on snail fecundity, mortality, behavior, and growth and how does this affect stream ecosystem dynamics? 3. What is the annual production of cercariae (free-living trematode larval stage that leaves the snail host to seek the next host) into the stream? Is this biomass also significant?

Acknowledgements

Funding provided by Oregon State University's SURE Science and URSA-Engage programs is gratefully acknowledged. I would also like to extend my gratitude to the Novak Lab for providing field and lab support throughout the various stages of my project.

